



Partition Legend

EXISTING PARTITION AND DOOR TO REMAIN



NEW DUPLEX ELECTRICAL OUTLET; IF EXISTING POWER OCCURS WITH IN 1'-0" OF NEW PROPOSED DUPLEX, EXISTING DUPLEX TO TAKE PRECEDENCE.

Finish Legend



TOP: WALL FINISH BOTTOM: BASE FINISH



FLOOR FINISH DIRECTION

General Demolition Notes

Project Job-Site

- A. COORDINATE ALL WORK TO BE PERFORMED WITH BUILDING OWNER PRIOR TO PROCEEDING WITH DEMOLITION.
- B. IF DEMOLITION IS PERFORMED IN EXCESS OF THAT REQUIRED, CONTRACTOR IS TO RESTORE AFFECTED AREAS AT NO COST TO THE OWNER.
- C. LEGALLY DISPOSE OF AND REMOVE FROM SITE DAILY ANY REFUSE, DEBRIS, RUBBISH, AND OTHER MATERIALS THAT MAY BE A RESULT OF DEMOLITION.
- D. PROTECT EXISTING ELEVATOR LOBBY AND CORRIDORS FROM CONSTRUCTION
- E. CONSTRUCTION FILTERS TO BE INSTALLED AND REPLACED AS NEEDED THROUGHOUT CONSTRUCTION.
- F. REVIEW DRAWINGS BEFORE STARTING DEMOLITION, NOTE FURNISHINGS, EQUIPMENT AND FIXTURES TO REMAIN OR BE RELOCATED AND/OR REFINISHED.

G. FIELD VERIFY ALL EXISTING CONDITIONS, DIMENSIONS, AND LOCATIONS.

- H. PROTECT EXISTING AREAS TO REMAIN AS REQUIRED TO PREVENT UNNECESSARY DAMAGE DUE TO DEMOLITION.
- I. REPAIR AND PATCH REMAINING CONSTRUCTION, INCLUDING STRUCTURE, & FIRE PROTECTION EXPOSED OR DAMAGED DURING DEMOLITION AND/OR MODIFY AS
- REQUIRED TO MATCH FINISH OR ADJACENT WORK. J. PATCH ALL FLOOR & WALL PENETRATIONS WITH UL APPROVED ASSEMBLY TO

MATCH THE EXISTING CONDITIONS FIRE/ SMOKE RATING.

Millwork/Materials

- K. REMOVE EXISTING FURNITURE, RETAIL FIXTURES, EQUIPMENT AND MILLWORK IN AREAS OF NEW WORK AS INDICATED ON THE PLAN. COORDINATE WITH TENANT FOR THEIR STORAGE/DISPOSAL. PREPARE WALLS FOR PAINT AS SCHEDULED. UNLESS
- L. REMOVE EXISTING FLOOR FINISHES AND BASE AND PREP SUB-FLOOR FOR NEW FINISH, UNLESS NOTED OTHERWISE.
- M. REMOVE EXISTING PENDANT LIGHT FIXTURE AND PREP FOR NEW PENDANT LIGHT FIXTURE, UNLESS NOTED OTHERWISE. EXISTING TRACK LIGHTING TO REMAIN.

General Partition Notes

- A. GC TO FIELD VERIFY CONDITIONS BEFORE PROCEEDING AND INFORM ARCHITECT A. ALL FINISHES ARE PT-1, CP-1, AND BS-1 UNLESS NOTED OTHERWISE. AND TENANTS REPRESENTATIVE OF ANY DISCREPANCIES.
- B. ALL DIMENSIONS ARE TO FACE OF GWB, EXCLUSIVE OF APPLIED FINISHES, TYPICAL,UNO.
- C. IN DIMENSION STRINGS, A "+/-" INDICATES A DIMENSION TO BE FIELD VERIFIED AFTER THE REMAINDER OF THE STRING IS LAID OUT. NOTIFY ARCHITECT OF ANY SIGNIFICANT DIMENSIONAL DISCREPANCIES GREATER THAN 1".
- RESISTIVE STANDARDS OF THE LOCAL JURISDICTION HAVING AUTHORITY.
- E. ALL FLOORS SHALL BE LEVELED TO 1/8" IN 10'0". FLOORS SHALL BE FILLED AND SWEPT BROOM CLEAN.

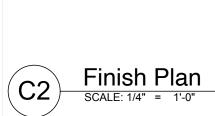
Partitions

H. ALL EXISTING PARTITIONS TO BE REPAIRED/PATCHED WHERE ELECTRICAL/TELECOM OUTLETS/J-BOXES WERE REMOVED OR WHERE EXISTING DAMAGE OCCURED. EXISTING PARTITIONS SHALL BE BROUGHT TO LIKE NEW CONDITION.

General Electrical/Ceiling Notes

- A. EXISTING REGISTERS, RECESSED CAN LIGHT FIXTURES, SPRINKLER HEADS, AND SPEAKERS TO REMAIN.
- B. EXISTING CEILING GRID AND TILE TO REMAIN.
- C. EXISTING GYPSUM SOFFITS TO REMAIN.
- D. NEW PENDANT "A" TO REPLACE EXISTING PENDANT.
- E. NEW TRACK LIGHTING "B" TO REPLACE EXISTING TRACK LIGHT. REFER TO PLAN FOR EXACT LOCATIONS.

Lighting Fixture Schedule				
ID	Symbol	Type/Mounting	Description/Remarks	Mounting Ht
A	¤	PENDANT	LUMENS: LINK PENDANT - LARGE SIZE - SHADE COLOR (IVORY WHITE) - CANOPY (MATTE WHITE)	7'-6" AFF
В	~ 1 	TRACK LIGHTING	JUNO: TRAC-LITES 10 W LED CYLINDER R605L SERIES R605L-27L-80CRI-FL-WH	



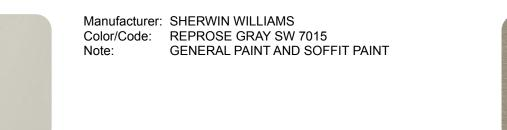
General Finish Notes

- B. ALL FINISHES SHALL BE SUBMITTED TO ARCHITECT FOR APPROVAL PRIOR TO ORDERING OR INSTALLATION. ANY CLEAR GLASS SPECIFIED ON PROJECT, IS NOT REQUIRED TO BE SUBMITTED.
- C. ALL ATTACHED FINISHES AND MATERIALS SHALL MEET OR EXCEED THE CURRENT INTERNATIONAL BUILDING CODE REQUIREMENTS FOR A CLASS III FLAME-SPREAD INDEX OF 76 TO 200.
- D. ALL WOOD BLOCKING SHALL BE FIRE RATED BLOCKING TO CONFORM TO THE FIRE D. ALL FINISHES AND MATERIALS USED IN RENOVATIONS OR ALTERATIONS SHALL NOT CONTAIN ASBESTOS.

Wall Finishes

- C. ALL PAINT FINISH SUBMITTALS TO BE SUBMITTED ON SPECIFIED MAT'L. (I.E. GWB,
- D. ALL METAL SURFACES TO BE PAINTED SHALL BE PRIMED AND PAINTED USING AN
- E. PRIME ALL WALL SURFACES PRIOR TO PAINTING. PREP WALLS AS SPECIFIED WHEN C. CARPET SHALL NOT RECEIVE ANY TRAFFIC FOR 24 HOURS AFTER INSTALLATION. INSTALLING WALLCOVERINGS.
- ALL GWB CEILINGS & BUILDING PERIMETER GWB SOFFITS ARE TO BE PAINTED USING FLAT FINISH, TYPICAL, UNO. PAINT UNDERSIDE OF ALL OTHER SOFFITS TO MATCH ADJACENT WALL COLOR, UNO. PAINT HVAC DIFFUSERS TO MATCH ADJACENT CEILING Wall Base COLOR AND FINISH, TYPICAL, UNO.





<u>PT-2</u>



Manufacturer: SHERWIN WILLIAMS Color/Code: GRIZZLE GRAY SW 7068 DOOR TRIM

E. ENSURE THAT ALL SURFACES TO RECEIVE FINISHES ARE CLEAN, TRUE AND FREE OF IRREGULARITIES. DO NOT PROCEED WITH WORK UNTIL UNSATISFACTORY CONDITIONS HAVE BEEN CORRECTED.

F. A MINIMUM OF 5% ATTIC STOCK OF ALL FLOORING, PAINT, AND CEILING TILE SHALL BE LEFT SAFELY STORED ON SITE FOR THE TENANT'S FUTURE USE.

Floor Finishes


- A. ALL GWB WALLS ARE TO BE PAINTED USING LATEX EGGSHELL FINISH, TYPICAL, UNO.
 PROVIDE ONE COAT OF PRIMER AND TWO COATS OF FINISH COLOR.

 A. ALL CARPET IS TO BE INSTALLED USING MANUFACTURER'S SUGGESTED APPROPRIATE INSTALLATION METHODS, TYPICAL, UNO. TRADES ARE NOT TO BE ALLOWED TO PERFORM WORK SUBSEQUENT TO THE CARPET INSTALLATION, WITH THE EXCEPTION OF FINAL CLEAN AND PUNCH LIST ITEMS
 - B. THERE SHALL BE NO T-SEAMS OR HEAD SEAMS AT DOORS OR MAJOR TRAFFIC INTERSECTIONS. CARPET SEAMING DIAGRAMS SHALL BE SUBMITTED TO THE ARCHITECT PRIOR TO PLACEMENT OF CARPET ORDER.

 - D. ALL CARPET MUST COME FROM SAME DYE LOT FOR ENTIRE PROJECT.

A. RUBBER BASE TO BE STRAIGHT BASE AT CARPET.

OFFICE Phil BS-1



Manufacturer: BENTLEY Collection: EXPO HALL Color/Code: POST CARDS 400074 18IN X 36IN ASHLAR Installation:

BS-1 (Rubber Base)



Manufacturer: ROPPE Color/Code: 123 CHARCOAL GENERAL 4" BASE

Inventure

T 918.236.8832 415 S. Owasso Ave Tulsa, OK 74120 inventure.design

CONSULTANTS

PROJECT NAME

Hard Rock Hotel & Casino Gift Shop

Building Name 777 W. Cherokee St. Catoosa OK 74015

Interim Review Only

Not for regulatory approval, permitting or construction.

© 2023 Inventure. All rights reserved. No part of this document may be reproduced or utilized in any form without prior written authorization of Inventure.

PROJECT NUMBER

23.151.00

DRAWING NAME

PARTITION & FINISH PLAN

DRAWING NUMBER